# THE PERFECT SOLUTION

## 

FRAME IS MADE
OF GALVANIZED
STEEL CHANNEL
AND
PRESSURE
TREATED WOOD

**QUICK AND EASY** 

**INSTALLATION** 

FLEXABLE AND RETRACTABLE

HIGH PERFORMANCE VINYL

LONG LASTING
AND
LOW MAINTANANCE

CUSTOME UNITS
AVAILABLE

## SERIES 0501 RETRACTABLE TRUCK SHELTER

Designed for door openings up to 10'W x 10'H, the Series 0501 is designed to retract upon impact. The 0501's collapsible scissor arms are spring loaded, keeping the shelter in a projected position. When compressed by an incoming trailer the panels create an air tight seal. The series 0501 is very effective where the driveway approach is difficult. The series 0501 creates a tight seal that blocks out foul weather, insects, dust and dirt, while saving money on energy costs. A large selection of tough abrasion resistant fabrics makes this unit an excellent long lasting investment. Truck shelters help productivity by increasing safety, protecting personnel, products and equipment.



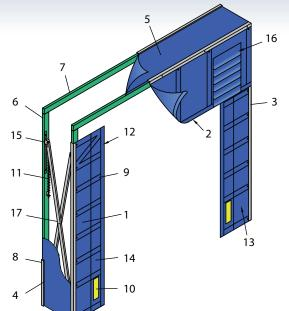
SuperSeal Mfg. Ltd. 670 Rowntree Dairy Rd., Woodbridge, Ontario, Canada L4L 5T8



## **SPECIFICATIONS**

#### Series 0501 Product Details:

- Series 0501 standard dimensions for door openings 10'W x 10'H are 11'6"W x 11'H (O.D.) x 24" projection with 21" wide vertical panels and a 36" drop header panel.
- Seals trailers from 11'6" to 13'6" high from grade with a dock height of 48". Also seals trailers with widths from 8'W.
- A lager selection of cover fabrics are available, including our exclusive SS-90 high performance vinyl. Other fabrics also include hypalon and vinyls.
- Can be designed to suit a large variety of oversized door openings, heights, widths and/or dock projections.
- 18"-20" projection in front of the dock bumper face is recommended to provide a proper seal.



- 1. Vertical Panels
- 2. Header Panel
- 3. Angle Trim
- 4. "U" Bracket
- 5. Perimeter Fabric
- 6. 2"x 4"Vertical Pressure
  Treated Wood Frame
- 7. 2" x 4" Header Pressure Treated Wood Frame
- 8. Trim
- 9. Fiberglass Stays
- 10. 4"Yellow Guide Stripe
- 11. Spring
- 12. Foam Bead
- 13. Cover fabric
- 14. Double Ply of Fabric on Impact Area
- 15. Sliding Bracket
- 16. Protective Flaps
- 17. Scissor Extension Arm

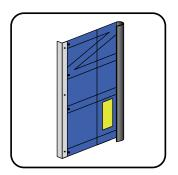
### Specifications:

Retractable truck dock shelter(s) to be Series 0501 as manufactured by Super Seal Mfg. Ltd., Woodbridge, Ontario. Retractable truck dock shelter(s) to be manufactured to fit door opening size(s)\_\_\_\_ft. wide x \_\_\_\_ft. high. Mounting backboard frame to be constructed of top grade pressure treated wood. The front pressure treated frame is to be housed in a formed steel "U" channel for strength and rigidity. All steel components to be galvanized to resist corrosion. Scissor arms made from galvanized steel tubing are spring loaded to yield under misdirected or abnormal pressure. The vertical panels shall contain fiberglass stays, the top three (3) being in a "Z" pattern to keep the curtain straight at all times. Vertical panels have a double layer of fabric at the leading edge impact area and a 4" wide x 14" high yellow guide stripe to aide in spotting trailers. The header panel to have full height fiberglass stays and overlapping protective flaps at trailer impact areas. The header panel to have elastic wind straps to keep the panel in position. All stay to be enclosed in multi-layer reinforcement pockets. Leading edges of vertical and header panels to have a sewn in foam bead for a tight seal. Double stitched, high strength twisted 4 ply 100% polyester bonded thread U.V. treated used for sewing throughout. All exterior front frame corners shall be trimmed with angle to provide a neat, clean finish. Unit shall be furnished with all necessary mounting hardware, galvanized to resist corrosion.

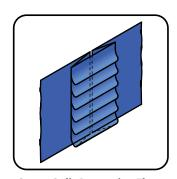
### **Options:**



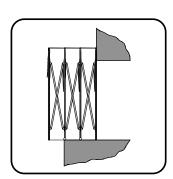
**Tubular Steel Frame** 



Super Snug



**Super Split Protective Flaps** 



**Extended Projections** 

Wider And Higher Units Are Also Available.



DEALER IMPRINT

